LI65+ RS485 BACnet

Outdoor multi-sensor

Datasheet

Subject to technical alteration Issue date: 05.09.2022 • A121





thermokor

HOME OF SENSOR TECHNOLOGY

» APPLICATION

Outdoor sensor measuring light, temperature, humidity and atmospheric pressure typically used in lighting applications to optimise energy efficiency through lighting control. The device is designed for outdoor areas, greenhouses, warehouses or industrial halls. The device has an integrated ambient light sensor with precise optical filtering adapted to the human eye. Depending on the model, the sensor can be individually configured via Thermokon USEapp. Tool-free opening, closing and wiring as well as removable cable entries ensure quick and easy installation.

» TYPES AVAILABLE

Outdoor sensor light + temperature - active BUS

Li65+ Temp RS485 BACnet MS/TP

Outdoor sensor light + temperature + humidity - active BUS

Li65+ Temp_rH RS485 BACnet MS/TF

Outdoor sensor light + temperature + humidity + atmospheric pressure - active BUS

Li65+ Temp_rH_hPa RS485 BACnet MS/TP

» SECURITY ADVICE – CAUTION

The installation and assembly of electrical equipment should only be performed by authorized personnel.



The product should only be used for the intended application. Unauthorised modifications are prohibited! The product must not be used in relation with any equipment that in case of a failure may threaten, directly or indirectly, human health or life or result in danger to human beings, animals or assets. Ensure all power is disconnected before installing. Do not connect to live/operating equipment.

Please comply with

- Local laws, health & safety regulations, technical standards and regulations
- Condition of the device at the time of installation, to ensure safe installation
- This data sheet and installation manual
- »PRODUCT TESTING AND CERTIFICATION



Declaration of conformity The declaration of conformity of the products are available on our website <u>https://www.thermokon.de/</u>.

» NOTES ON DISPOSAL



As a component of a large-scale fixed installation, Thermokon products are intended to be used permanently as part of a building or a structure at a pre-defined and dedicated location, hence the Waste Electrical and Electronic Act (WEEE) is not applicable. However, most of the products may contain valuable materials that should be recycled and not disposed of as domestic waste. Please note the relevant regulations for local disposal.

Do not touch the sensor

elements!

» BUILD-UP OF SELF-HEATING BY ELECTRICAL DISSIPATIVE POWER

Sensors with electronic components always have a dissipative power, which affects the temperature measurement of the ambient air. The dissipation in active temperature sensors shows a linear increase with rising operating voltage. This dissipative power has to be considered when measuring temperature. In case of a fixed operating voltage $(\pm 0, 2 \text{ V})$ this is normally done by adding or reducing a constant offset value.

Thermokon transducers can be operated with variable operating voltages. The transducers are set at the factory with a reference operating voltage of 24 V =.

At this voltage, the expected measuring error of the output signal will be the least. Other operating voltages, can cause a measurement deviation changing power loss of the sensor electronics.

A recalibration can be carried out directly on the unit or via a software variable (app or bus).

Remark: Occurring draught leads to a better carrying-off of dissipative power at the sensor. Thus temporally limited fluctuations might occur upon temperature measurement.

» APPLICATION NOTICE FOR HUMIDITY SENSORS

At regular environmental condition, it is recommended to calibrate the sensor annually to check the compliance with the accuracy required in the application. The following conditions can damage the sensor element or lead in long therm to loss of the specified accuracy:

- Mechanical stress
- Contamination (e.g. dust / fingerprints)
- Aggressive chemicals
- Ambient conditions (e.g. condensation on measuring element)

Re-calibration or exchange of the sensor element are not subject of the general warranty.

» USE ENCLOSURE WITH UV AND WEATHER RESISTANCE

After some time, outdoor mounted plastics can lose their color and quality. Therefore, all USE housings are made of special white polycarbonate (PC). The light-stable colorants and additives are used to achieve optimum protection of the polymer while maintaining color stability. The titanium dioxide used is specially developed for polycarbonate and offers excellent UV protection through the reflection of the entire light spectrum including the UV component by 340 nm. This effectively counteracts the otherwise occurring photochemical polymer degradation. The colors stay full for a long time without fading. The material is also resistant to cold and frost.

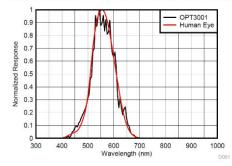
» TECHNICAL DATA

» TECHNICAL DATA				
Measuring values (type-dependent)	temperature, light, humidity, atmospheric pressure			
Output voltage	14x 010 V or 05 V (adjustable via jumper; live-zero configuration via Thermokon USEapp), min. load 10 $k\Omega$			
Network technology	RS485 BACnet MS/TP, Fail-safe Biasing required			
Power supply	1535 V = or 1929 V ~			
Power consumption	typ. 0,6 W (24 V =) 1,5 VA (24 V ~)			
Measuring range temp.	-40+60 0+50 -20+80 -15+35, adjustable at the transducer, default setting: -20+80 °C, (optional)			
Measuring range humidity (type-dependent)	Temp_rH Temp_rH_hPa 0100% rH non-condensing, (optional)			
Measuring range light	0200 Lux 01000 Lux (default) 02 kLux 010 kLux 020 kLux 050 kLux, selectable at the device			
Measuring range atm. Pressure (type-dependent)	Temp_rH_hPa 5001500 hPa, (optional)			
Accuracy temperature	±0,5 K (typ. at 21 °C)	±0,5 K (typ. at 21 °C)		
Accuracy humidity	±2% between 1090% rH (typ. at 21 °C)			
Accuracy light	±5% of measuring range			
Sensor	Ambient light sensor with precise optical filtering appropriate to the human eye			
Enclosure	enclosure USE-M, PC, pure white, cover PC, translucent			
Protection	IP65 according to EN 60529			
Cable entry	M25, for wire max. $Ø=7$ mm, seal insert for fourfold cable entry			
Connection electrical	Mainboard removable plug-in terminal, max. 2,5 mm ²	Plug-in card removable plug-in terminal, max. 1,5 mm ²		
Ambient condition	-30+70 °C, max. 85% rH short term condensation			

Thermokon Sensortechnik GmbH, Platanenweg 1, 35756 Mittenaar, Germany · tel: +49 2778 6960-0 fax: -400 www.thermokon.com · email@thermokon.com Li65+_RS485_BACnet_Datasheet_en.docx © 2022

» Sensor Spectral Curve

Spectral Response: The OPT3001 and Human Eye



»CONFIGURATION



The Thermokon bluetooth dongle with micro-USB (Item No.: 668262) is required for communication between USEapp and USE-M / USE L products. Commercial bluetooth dongles are not compatible.

Application-specific reconfiguration of the devices can be carried out using the Thermokon USEapp. The configuration is carried out in the voltage-supplied state.

The configuration-app and the app description can be found in the Google Play Store or in the Apple App Store.

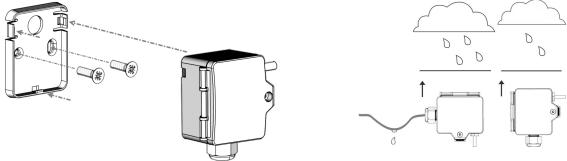
» APPLICATION NOTICE



The Bluetooth dongle snaps into the socket easily. When removing, please fix the plug-in card (option PCB) so that it is not unintentionally pulled out.

» MOUNTING ADVICES

In case of outdoor installation avoid direct rain and sun contact. Probably use sun respectively rain protection. Cable entry from bottom or side. For side cable routing set loop so that precipitation can drain defined. Observe permissible ambient condition.



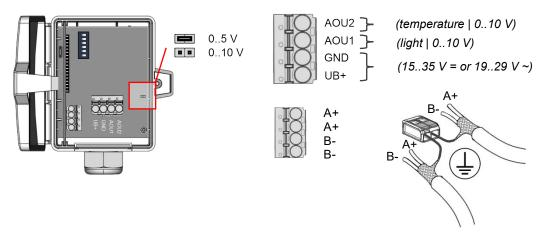
Regardless of the compass direction, the outdoor sensor should not be mounted in the following locations:

- on chimneys, under roofs, canopies or balconies
- in close proximity to an exhaust air opening
- above, below or next to windows and doors

»CONNECTION PLAN

If the RS485 cable is looped through, connect both cable shields using the enclosed 2-pol. Connect terminal as shown.

Li65+ RS485 BACnet MS/TP



» DIPSWITCH CONFIGURATION MAINBOARD

Measuring range light - DIP 13				
ON 1 2 3 4 5 6	#0 (factory default) SI = 01 kLux IMP = 0100 fc	ON 1 2 3 4 5 6	#1 SI = 00,2 kLux IMP = 020 fc	
ON 1 2 3 4 5 6	#2 SI = 02 kLux IMP = 0200 fc	ON 1 2 3 4 5 6	#3 SI = 010 kLux IMP = 01000 fc	
ON 1 2 3 4 5 6	#4 SI = 020 kLux IMP = 02000 fc	ON 1 2 3 4 5 6	#5 SI = 050 kLux IMP = 05000 fc	
Measuring range temper	rature - DIP 4,5			
ON 1 2 3 4 5 6	#0 (factory default) SI = -20+80 °C IMP = 0+200 °F	ON 1 2 3 4 5 6	#8 SI = 0+50 °C IMP = +40+140 °F	
ON 1 2 3 4 5 6	#16 SI = -40+60 °C IMP = -40+160 °F	ON 1 2 3 4 5 6	#24 SI = -15+35 °C IMP = 0+100 °F	
System of units - DIP 6				
ON 1 2 3 4 5 6	#0 (factory default) SI	ON 1 2 3 4 5 6	#32 IMP	

» DIP SWITCH CONFIGURATION (PLUG-IN CARD)

The BACnet address of the device is set binary coded in the range of 1 ... 127 via 7 dip-switches. (the address 0 is reserved and cannot be selected).

*factory default settings

Termination 120 Ω Image: state s	B A Switch1	BACnet adress DN=2 ⁰ (1)* ON=2 ¹ (2)	$ \begin{array}{c ccccccccccccccccccccccccccccccccccc$
Baud Image: Description of the second sec	Switch2	ON ON=2 ⁵ (32) ON=2 ⁶ (64)	Adress-Bsp.: 0N 4 5 2+8+16+32+64=122

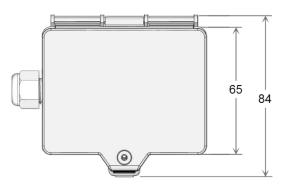


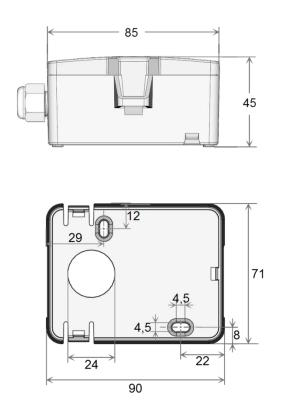
BACnet Objects, PICS and BIBBs: USE-RS485 BACnet interface A detailed description of the BACnet interface can be found at the following link: **Download**

Object	Access	Description	COV Increment	Unit
AI-1	R	Relative Humidity	0100 %	%rF

		Object AV-38 = 1 (Unit SI)		Object AV-38 = 2 (Unit Imperial)		
Object	Access	Description	COV increment / Unit		COV increment / Unit	
AI-0	R	Temperature	0+250	°C	0+480	°F
AI-2	R	Absolute humidity	080	g/m³	035	gr/ft³
AI-3	R	Relative humidity	085	KJ/kg	040	BTU/lb
AI-4	R	Dew point	080	°C	0200	°F
AI-12	R	Illumination	0999.999	Lux	0999.999	fc
AI-15	R	Atmospheric pressure	01200	hPa	01200	inWC

» DIMENSIONS (MM)





»ACCESSORIES (INCLUDED IN DELIVERY)

Mounting base Mounting kit universal - Course earses - course 2 Boudaluse - 2 Sersus (countersunk basel) - 2 Sersus (rounded basel)	Item No. 631228 Item No. 698511
Cover screw + screw cover 2 Rawlplugs • 2 Screws (countersunk head) • 2 Screws (rounded head)	

»ACCESSORIES (OPTIONAL)

Bluetooth dongle Cable entry M25 USE white, sealing insert 4x Ø=7 mm (4 pcs)

RS485 Biasing Adapter

Item No. 668262 Item No. 641364

Item No. 811378