SFK(H)02+

Immersion temperature sensor

#### Datasheet

Subject to technical alteration Issue date: 26.02.2024 • A120





### » APPLICATION

Immersion sensor for temperature measurement of gases and liquids in pipework applications. The sensor can optionally be screwed directly into a bonded pocket (see accessories). Types SFKH02+ with a 70 mm neck pipe are designed for applications with insulation materials. The measuring insert can be exchanged without disassembling the entire sensor. Tool-free opening, closing and wiring as well as removable cable entries ensure quick and easy installation.

# » TYPES AVAILABLE

#### Immersion sensor temperature – passive

SFK(H)02+ <sensor> <xxx>.08

#### Immersion sensor temperature – active TRV 0..10 V | TRA 4..20 mA

- SFK(H)02+ TRV MultiRange <xxx>.08
- SFK(H)02+ TRA MultiRange <xxx>.08

<Sensor>: PT100/PT1000/NI1000/NI1000TK5000/LM235Z/NTC.../PTC...other sensors on request <xxx>: mounting length 50/100/150/200/250/450 mm MultiRange: Measuring ranges adjustable at the transducer

### » SECURITY ADVICE – CAUTION

The installation and assembly of electrical equipment should only be performed by authorized personnel.



The product should only be used for the intended application. Unauthorised modifications are prohibited! The product must not be used in relation with any equipment that in case of a failure may threaten, directly or indirectly, human health or life or result in danger to human beings, animals or assets. Ensure all power is disconnected before installing. Do not connect to live/operating equipment.

Please comply with

- Local laws, health & safety regulations, technical standards and regulations
- Condition of the device at the time of installation, to ensure safe installation
- This data sheet and installation manual

### » PRODUCT TESTING AND CERTIFICATION



#### Declaration of conformity

The declaration of conformity of the products are available on our website <a href="https://www.thermokon.de/direct/en-gb/categories/sfk02plus">https://www.thermokon.de/direct/en-gb/categories/sfk02plus</a>

## »NOTES ON DISPOSAL



The crossed-out wheelie bin symbol indicates that the product or removable batteries must not be disposed of with household or commercial waste. Within the EU, you are legally obliged to dispose of the product separately and appropriately in accordance with the national laws of your country. Alternatively, please contact your supplier or Thermokon Sensortechnik GmbH. Further information can be found at: <a href="http://www.thermokon.com">www.thermokon.com</a>

# » GENERAL REMARKS CONCERNING SENSORS

Especially with regard to passive sensors in 2-wire conductor versions, the wire resistance of the supply wire has to be considered. If necessary the wire resistance has to be compensated by the follow-up electronics. Due to self-heating, the wire current affects the measurement accuracy, so it should not exceed 1 mA. When using lengthy connection wires (depending on the cross section used) the measuring result might be falsified due to a voltage drop at the common GND-wire (caused by the voltage current and the line resistance). In this case, 2 GND-wires must be wired to the sensor - one for supply voltage and one for the measuring current.

Sensing devices with a transducer should always be operated in the middle of the measuring range to avoid deviations at the measuring end points. The ambient temperature of the transducer electronics should be kept constant. The transducers must be operated at a constant supply voltage ( $\pm 0, 2$  V). When switching the supply voltage on/off, onsite power surges must be avoided.

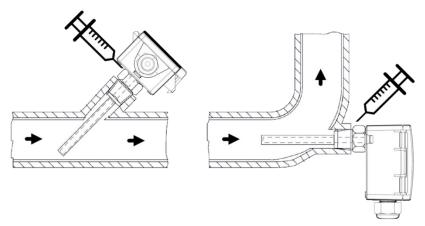
## » BUILD-UP OF SELF-HEATING BY ELECTRICAL DISSIPATIVE POWER

Temperature sensors with electronic components always have a dissipative power, which affects the temperature measurement of the ambient air. The dissipation in active temperature sensors shows a linear increase with rising operating voltage. This dissipative power has to be considered when measuring temperature. In case of a fixed operating voltage ( $\pm 0, 2$  V) this is normally done by adding or reducing a constant offset value. As Thermokon transducers work with a variable operating voltage, only one operating voltage can be taken into consideration, for reasons of production engineering. Transducers 0.10 V / 4..20 mA have a standard setting at an operating voltage of 24 V =. That means, that at this voltage, the expected measuring error of the output signal will be the least. For other operating voltages, the offset error will be increased by a changing power loss of the sensor electronics. If a re-calibration should become necessary later directly on the sensor, this can be done by means of a trimming potentiometer on the sensor board.

# Remark: Occurring draft leads to a better carrying-off of dissipative power at the sensor. Thus temporally limited fluctuations might occur upon temperature measurement.

#### » MOUNTING ADVICES

For risk of condensate permeation in the sensor tube respectively in the immersion pocket the bushing must be installed in a position that occurred condensate can run off. Mounting with immersion pocket for usage in liquid media. Use contact fluid for better heat transfer between sensor and measuring medium.



#### » USE ENCLOSURE WITH UV AND WEATHER RESISTANCE

After some time, outdoor mounted plastics can lose their color and quality. Therefore, all USE housings are made of special white polycarbonate (PC). The light-stable colorants and additives are used to achieve optimum protection of the polymer while maintaining color stability. The titanium dioxide used is specially developed for polycarbonate and offers excellent UV protection through the reflection of the entire light spectrum including the UV component by 340 nm. This effectively counteracts the otherwise occurring photochemical polymer degradation. The colors stay full for a long time without fading. The material is also resistant to cold and frost.

# » TECHNICAL DATA

Measuring values	temperature			
Medium	gases, fluids			
Output voltage (type-dependent)	TRV 1x 010 V or 05 V, configurable via jumper, min. load 5 k $\Omega$			
Output ampere (type-dependent)	<b>TRA</b> 1x 420 mA, max. load 500 Ω			
Output passive (type-dependent)	passive depending on used sensor			
<b>Power supply</b> (type-dependent)	<b>TRV</b> 1524 V = (±10%) or 24 V ~ (±10%) SELV		<b>TRA</b> 1524 V = (±10%) SELV	
<b>Power consumption</b> (type-dependent)	<b>TRV</b> typ. 0,4 W (24 V =)   0,8 VA (24 V ~)		<b>TRA</b> typ. 0,5 W (24 V =)	
Measuring range temp. (type-dependent)	passive -50+120 +150 +160 °C, depending on used sensor			
Output signal range temp. *Scaling analogue output (type-dependent)	<b>TRV   TRA</b> 0+160 °C (default setting), selectable from 8 temperature ranges -50+50   -20+80   -15+35   -10+120   0+50   0+100   0+160   0+250 °C, optionally adjustable at the transducer			
<b>Operating temperature range</b> * Max. permissible operating temperature	sensor pocket -50+160 °C optional -80+260 °C (T260)	electronic – TRV TRA -35+70 °C		electronic - passive -35+90 °C
Accuracy temperature (type-dependent)	<b>TRV   TRA</b> ±0,5 K (typ. at 21 °C within default measuring range)		<b>passive</b> typ. ±0,3 K (typ. at 21 °C), depending on used sensor	
Sensor (type-dependent)	passive 2-wire (default), 3-wire or 4-wire			
Enclosure	enclosure USE-S, PC, pure white, UV resistant			
Protection	IP65 according to EN 60529, SI-Protection			
Cable entry	Flextherm M20, for wire Ø=4,59 mm, removable			
Connection electrical	removable plug-in terminal, max. 2,5 mm²			
Neck pipe (optional)	stainless steel V2A, Ø=12 mm, L=70 mm			
Pocket	stainless steel V4A, Ø=8 mm, mounting length: 50   100   150   200   250   450 mm, thread G 1/2" max. operating pressure 40 bar (580,15 psi)			
Ambient condition	max. 85% rH short term condensation			

# » CONNECTION PLAN AND CONFIGURATION

The adjustment of the measuring ranges is made by changing the jumpers in a de-energized state. The output value of the new measuring range is available after 2 seconds.

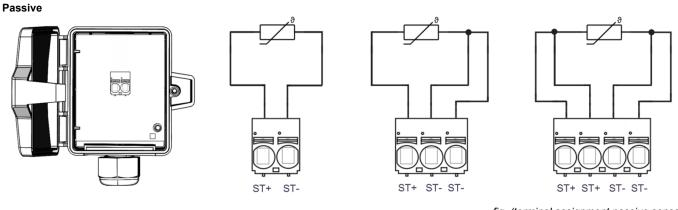
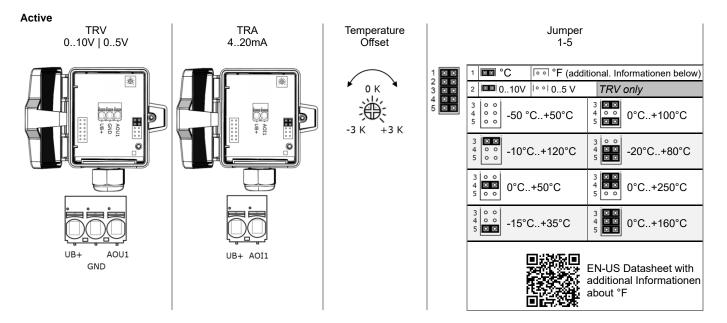
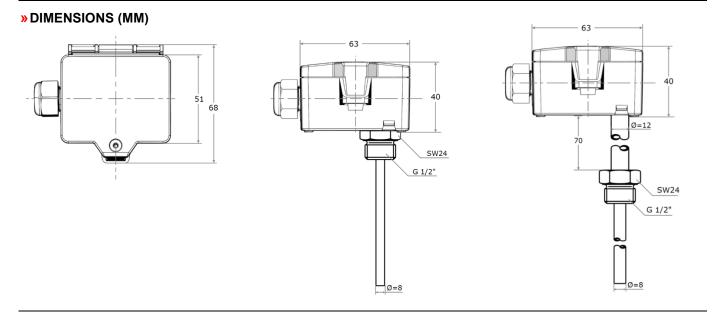


fig. (terminal assignment passive sensor)





# »ACCESSORIES (INCLUDED IN DELIVERY)

Mounting kit universal

Cover screw + screw cover 2 Rawlplugs • 2 Screws (countersunk head) • 2 Screws (rounded head)

# »ACCESSORIES (OPTIONAL)

Bonded pocket St52-3 type ESH110 Bonded pocket St52-3 type ESH160 Bonded pocket St52-3 type ESH210 Bonded pocket St52-3 type ESH260 Sealing insert M20 USE white, 2x Ø=7 mm (for 2 wire; PU 10 pieces) Item No. 103459 Item No. 103466 Item No. 103473 Item No. 173247 Item No. 641333

Item No. 698511