

Cable temperature sensor



Datasheet

USEapp

Subject to technical alteration Issue date: 13.05.2024 • A140



» APPLICATION

Cable sensor for temperature measurement in HVAC applications. In conjunction with a Thermowell pocket suitable for temperature measurement in duct applications. Designed for control and monitoring applications.. LCD models with RGB background light have a transparent cover. Display configuration and threshold values for color changes can be parameterized via Thermokon USEapp.

» TYPES AVAILABLE

- Cable sensor with display temperature active 0..10 V
- TF25+ LCD TRV MultiRange T160 050.06 L1000
- Cable sensor with display temperature active 4..20 mA
 - TF25+ LCD TRA MultiRange T160 050.06 L1000
- Cable sensor with display temperature active 0..10 V + relay
 - TF25+ LCD TRV MultiRange T160 050.06 L1000 relay

TF25+ LCD TRV MultiRange T160 050 .06 L1000 relay

		A suble sublede south star (subless a)			
	,	relay variant with switch contacts (optional)			
	cable length	standard cable length, additional cable lengths on request			
	pocket diameter				
	pocket length	mm 50 100 150 200 250			
	max. temperature	default 160 °C, optional up to 250 °C [482°F] (T250-variant)			
Measuring ran	nge	adjustable via USEapp			
0-10V signal		TRV= 010V TRA= 420mA			
LCD display version		(optional)			
product designation					

» SECURITY ADVICE – CAUTION

The installation and assembly of electrical equipment should only be performed by authorized personnel.



The product should only be used for the intended application. Unauthorised modifications are prohibited! The product must not be used in relation with any equipment that in case of a failure may threaten, directly or indirectly, human health or life or result in danger to human beings, animals or assets. Ensure all power is disconnected before installing. Do not connect to live/operating equipment.

Please comply with

- Local laws, health & safety regulations, technical standards and regulations
- Condition of the device at the time of installation, to ensure safe installation
- This data sheet and installation manual

» PRODUCT TESTING AND CERTIFICATION



Declaration of conformity

The declaration of conformity of the products can be found on our website https://www.thermokon.de/direct/en-gb/categories/tf25plus

»NOTES ON DISPOSAL



The crossed-out wheelie bin symbol indicates that the product or removable batteries must not be disposed of with household or commercial waste. Within the EU, you are legally obliged to dispose of the product separately and appropriately in accordance with the national laws of your country. Alternatively, please contact your supplier or Thermokon Sensortechnik GmbH. Further information can be found at: www.thermokon.com

» BUILD-UP OF SELF-HEATING BY ELECTRICAL DISSIPATIVE POWER

Sensors with electronic components always have a dissipative power, which affects the temperature measurement of the ambient air. The dissipation in active temperature sensors shows a linear increase with rising operating voltage. This dissipative power has to be considered when measuring temperature. In case of a fixed operating voltage $(\pm 0, 2 \text{ V})$ this is normally done by adding or reducing a constant offset value.

Thermokon transducers can be operated with variable operating voltages. The transducers are set at the factory with a reference operating voltage of 24 V =.

At this voltage, the expected measuring error of the output signal will be the least. Other operating voltages, can cause a measurement deviation changing power loss of the sensor electronics.

A recalibration can be carried out directly on the unit or via a software variable (app or bus).

Remark: Occurring draught leads to a better carrying-off of dissipative power at the sensor. Thus temporally limited fluctuations might occur upon temperature measurement.

» USE ENCLOSURE WITH UV AND WEATHER RESISTANCE

After some time, outdoor mounted plastics can lose their color and quality. Therefore, all USE housings are made of special white polycarbonate (PC). The light-stable colorants and additives are used to achieve optimum protection of the polymer while maintaining color stability. The titanium dioxide used is specially developed for polycarbonate and offers excellent UV protection through the reflection of the entire light spectrum including the UV component by 340 nm. This effectively counteracts the otherwise occurring photochemical polymer degradation. The colors stay full for a long time without fading. The material is also resistant to cold and frost.

» TECHNICAL DATA

Measuring values	temperature					
Output voltage	010 V or 05 V, min. load 10k Ω (live-zero configuration via Thermokon USEapp)					
Output Amp	420 mA, max. load 500Ω					
Output switch contact	2 floating contacts for 24 V ~ or 24 V = / 3 A					
Power supply	TRV 1535 V = or 1929 V ~ SELV		TRA 1535 V = SELV			
Power consumption	max. 2,5 W (24 V =) 4,3 VA (24 V ~)					
Output signal range temp. *Scaling analogue output	TRV TRA default setting: -20+80 °C selectable from 8 temperature ranges -50+50 -20+80 -15+35 -10+120 0+50 0+100 0+160 0+250 °C, optionally configurable via Thermokon USEapp					
Operating temperature range * Max. permissible operating temperature	sensor pocket -50+160 °C optional -50+250 °C (T250)	60 °C -20+70 °C		mounting base -35+90 °C		
Accuracy temperature	±0,5 K (typ. at 21 °C)					
Display	LCD 29x35 mm with RGB backlight					
Enclosure	enclosure USE-M, PC, pure white, cover PC, transparent, with removable cable entry					
Protection	enclosure IP65 according to EN 60529	sensor pocket IP65 according to EN 60529, SI-Protection, 16-point pressed, optional, Rolled: IP67 according to EN 60529 with SI-Protection				
Cable entry	TRV TRA Flextherm M20, for wire \emptyset =4,59 mm, removable		Relay M25, for wire max. Ø=7 mm, seal insert for fourfold cable entry			
Connection electrical	removable plug-in terminal, max. 2,5 mm²					
Pocket	stainless steel V4A, Ø=6 mm, mounting length: 50 100 150 200 250 mm, tension spring (optional)					
Ambient condition	max. 85% rH short term condensation					
Notes	PE connection wire available (please request)					

» CONFIGURATION



The Thermokon bluetooth dongle with micro-USB (Item No.: 668262) is required for communication between USEapp and USE-M / USE L products. Commercial bluetooth dongles are not compatible.

Application-specific reconfiguration of the devices can be carried out using the Thermokon USEapp. The configuration is carried out in the voltage-supplied state.

The configuration-app and the app description can be found in the Google Play Store or in the Apple App Store.

» APPLICATION NOTICE

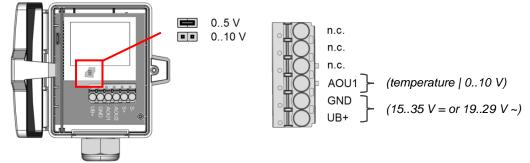


The Bluetooth dongle snaps into the socket easily. When removing, please fix the plug-in card (option PCB) so that it is not unintentionally pulled out.

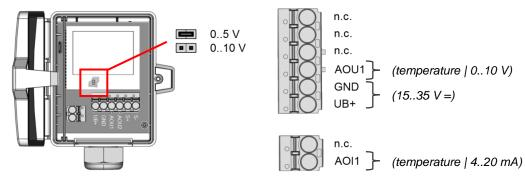
»CONNECTION PLAN

To change the output voltage range (default 0..10 V to 0..5 V) via jumper, the display must be removed from the board first.

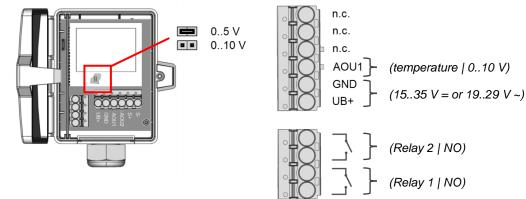
TF25+ LCD TRV MultiRange



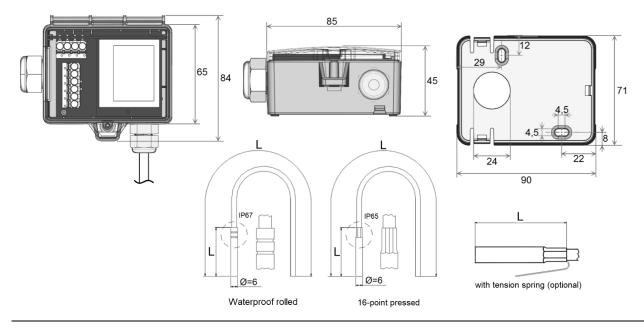
TF25+ LCD TRA MultiRange



TF25+ LCD TRV MultiRange Relay



» DIMENSIONS (MM)



»ACCESSORIES (INCLUDED IN DELIVERY)

Mounting base Mounting kit universal

Cover screw + screw cover• 2 Rawlplugs • 2 Screws (countersunk head) • 2 Screws (rounded head)

»ACCESSORIES (OPTIONAL)

Bluetooth dongle Mounting flange MF6DS Cable entry M25 USE white, sealing insert 4x Ø=7 mm (4 pcs) VA-Compression fitting type KL6VA Mounting flange MF6 (brass) Sealing insert M20 USE white, 2x Ø=7 mm (for 2 wire; PU 10 pieces)

Thermowell pockets stainless steel / brass for sensors with pocket Ø=6 mm

	length	50 mm	100 mm	150 mm		
	THMSDS	610995	611008	611015		
	THVADS	611152	611817	611824		
MS the movel needed (broose quitable up to 16 ber) type THMSDS such						

MS-thermowell pocket (brass, suitable up to 16 bar) type THMSDS <xx>. VA-thermowell pocket (stainless steel, suitable up to 40 bar) type THVADS <xx>. Item No. 631228 Item No. 698511

Item No. 668262 Item No. 669016 Item No. 641364 Item No. 103213 Item No. 003407 Item No. 641333